

January 7, 2014

Ms. Rhiannon Chambers
Transportation Planner 3
Program Development & Scheduling Office
Tennessee Department of Transportation
505 Deaderick Street, Suite 600
Nashville, Tennessee 37243

Dear Ms. Chambers:

Enclosed please find Administrative Adjustment #2014-001 to the Nashville Area MPO's FY 2014-2017 Transportation Improvement Program. The following project for the City of Gallatin is being adjusted:

TIP#	Project	Modification
2008-54-033	Gallatin Various Intersections Improvements	Add funds

Additional funds for these projects are being programmed from the remaining balance as shown on TDOT's FY 2014-2017 STIP.

I have included original and revised copies of the affected TIP page for your reference. The Administrative Adjustment has been made according to the procedures identified in the MPO's federally-approved Public Participation Plan and result in a fiscally constrained TIP.

Thank you for your assistance in processing this request. If you have any questions or comments, please contact me or Félix Castrodad at 862-7204.

Best,

Michael Skipper Executive Director

CC w/enclosures:

Mr. Rick Pack, TDOT

Ms. Angie Midgett, TDOT

Ms. Maria Hunter, TDOT

Ms. Rosemary Bates, City of Gallatin

Mr. Jim McAteer, MTA/RTA, MPO TCC Chair

Mr. Nick Tuttle, City of Gallatin

The Honorable Ken Wilber, MPO Executive Board Chair

**Enclosures** 

## **NASHVILLE AREA MPO**

# Metropolitan Planning Organization

## Administrative Adjustment to The Fiscal Years 2014-2017 Transportation Improvement Program

Administrative Modification #: 2014-001 TIP Number: 2008-54-033

## FROM:

TIP# 2008-54-033

Jurisdiction: Gallatin

Project: Gallatin Various Intersection Improvements

Termini: SR-6/SR-25 and SR-6/Locust Street

Description: Improve/upgrade existing signalization infrastructure and construct a right turn lane on SR-25.

2 000.1p (101.11	р. от о, ар д. а.	ar chicang orginanzaach	mmaon aotaro e	and comotion dot a m	giit tairi laile eil t	, · · · ·
FY	Work	Funding	Total	Fed	State	Local
2014	ROW	SAFETY H-STP	30,000	30,000	0	0
2014	CONST	SAFETY H-STP	208,250	166,600	41,650	0
2014	CONST	U-STP	228,750	183,000	45,750	0
TOTAL			467,000	379,600	87,400	0

#### TO:



TIP# 2008-54-033

Jurisdiction: Gallatin

Project: Gallatin Various Intersection Improvements

Termini: SR-6/SR-25 and SR-6/Locust Street

Description: Improve/upgrade existing signalization infrastructure and construct a right turn lane on SR-25.

FY	Work	Funding	Total	Fed	State	Local
2014	ROW	SAFETY H-STP	30,000	30,000	0	0
2014	CONST	SAFETY H-STP	264,250	211,400	52,850	0
2014	CONST	U-STP	228,750	183,000	45,750	0
TOTAL			523,000	424,400	98,600	0

<sup>\*</sup>This project is being adjusted to add \$44,800 (federal) for construction in FY 2014 to reflect the most recent cost estimate from TDOT.



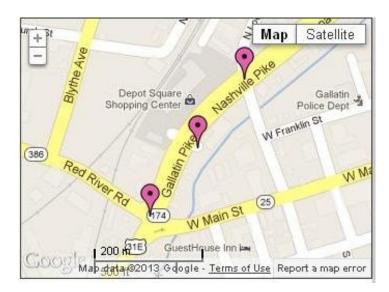


# **Transportation Improvement Program for FYs 2014-2017**

Project Name	Gallatin Various Intersection Improvements			TIP#	2008-54-033		
Improvement Type	Intersection			Lead Agency	Gallatin		
County	Sumner County	Length	0.00	Regional Plan ID	1054-275		
Air Quality Status	Exempt	TDOT PIN	110421.00	Project Cost	\$467,000.00		
Route	Various intersection imp	provements					
Location	SR-6/SR-25 and SR-6/I	_ocust Street					
Project Description	Improve/upgrade existing signalization infrastructure and construct a right turn lane on SR-25.						

Fiscal Year	Type of Work	Funding Type	Total Funds	Federal Funds	State Funds	Local funds
2014	ROW	STATE (SAFETY H-STP)	\$30,000.00	\$30,000.00	\$0.00	\$0.00
2014	CONSTRUCTION	STATE (SAFETY H-STP)	\$208,250.00	\$166,600.00	\$41,650.00	\$0.00
2014	CONSTRUCTION	U-STP	\$228,750.00	\$183,000.00	\$45,750.00	\$0.00

**REVISION HISTORY PROJECT NOTES** 







# **Transportation Improvement Program for FYs 2014-2017**

Project Name	Gallatin Various Ir	ntersection In	TIP#	2008-54-033			
Improvement Type	Intersection			Lead Agency	Gallatin		
County	Sumner County	Length	0.00	Regional Plan ID	1054-275		
Air Quality Status	Exempt	TDOT PIN	110421.00	Project Cost	\$523,000.00		
Route	Various intersection imp	provements					
Location	SR-6/SR-25 and SR-6/I	_ocust Street					
Project Description	Improve/upgrade existing signalization infrastructure and construct a right turn lane on SR-25.						

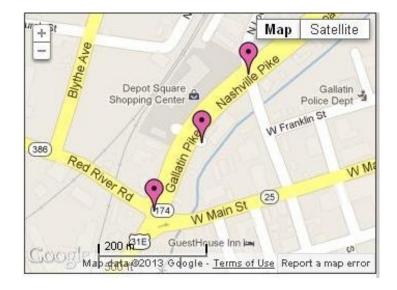
Fiscal Year	Type of Work	Funding Type	Total Funds	Federal Funds	State Funds	Local funds
2014	ROW	STATE (SAFETY H-STP)	\$30,000.00	\$30,000.00	\$0.00	\$0.00
2014	CONSTRUCTION	STATE (SAFETY H-STP)	\$264,250.00	\$211,400.00	\$52,850.00	\$0.00
2014	CONSTRUCTION	U-STP	\$228,750.00	\$183,000.00	\$45,750.00	\$0.00

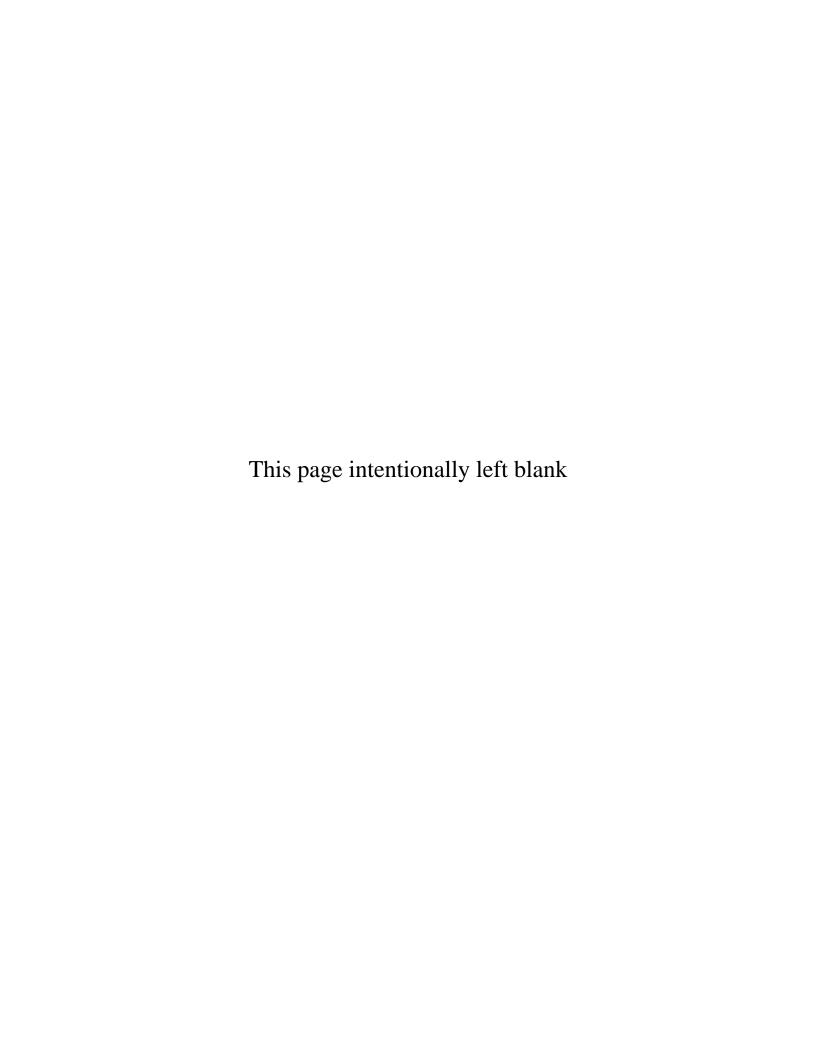
#### **REVISION HISTORY**

1/7/2014 Amend# 2014-001

Project adjusted to add \$44,800 (federal) for construction in FY 2014 due to the most recent cost estimate from TDOT.

## **PROJECT NOTES**








## 3.5 Funding Tables

Table 3. FY 2014-2017 TDOT Program Revenues

Funding Program	FY 2014	FY 2015	FY 2016	FY 2017	TOTAL
Total Amount Programmed	\$209,034,758.00	\$27,313,090.00	\$20,573,669.00	\$15,572,729.00	\$272,494,246.00
Congestion Mitigation Air Quality Program (CMAQ)	\$11,661,861.00	\$0.00	\$0.00	\$0.00	\$11,661,861.00
Federal Earmark - High Priority (HPP)	\$12,980,110.00	\$1,026,646.00	\$5,677,613.00	\$0.00	\$19,684,369.00
Highway Safety Improvement Program (HSIP)	\$1,934,640.00	\$1,800,000.00	\$1,800,000.00	\$1,800,000.00	\$7,334,640.00
Intelligent Transportation Systems (ITS)	\$1,891,073.00	\$0.00	\$0.00	\$0.00	\$1,891,073.00
National Highway Performance Program (NHPP)	\$114,932,500.00	\$16,640,000.00	\$5,600,000.00	\$5,600,000.00	\$142,772,500.00
Safe Routes to School (SRTS)	\$963,703.00	\$0.00	\$0.00	\$0.00	\$963,703.00
Surface Transportation Program - State Program (STP)	\$19,651,480.00	\$2,400,000.00	\$2,400,000.00	\$2,400,000.00	\$26,851,480.00
Transportation Enhancement Program (ENH)	\$8,022,389.00	\$0.00	\$0.00	\$0.00	\$8,022,389.00
State Funds (including state matching funds)	\$36,997,002.00	\$5,446,444.00	\$5,096,056.00	\$5,772,729.00	\$53,312,231.00

**Table 4. FY 2014-2017 TDOT Program Expenditures** 

Funding Program	FY 2014	FY 2015	FY 2016	FY 2017	TOTAL
Total Amount Programmed	\$209,034,758.00	\$27,313,090.00	\$20,573,669.00	\$15,572,729.00	\$272,494,246.00
Congestion Mitigation Air Quality Program (CMAQ)	\$11,661,861.00	\$0.00	\$0.00	\$0.00	\$11,661,861.00
Federal Earmark - High Priority (HPP)	\$12,980,110.00	\$1,026,646.00	\$5,677,613.00	\$0.00	\$19,684,369.00
Highway Safety Improvement Program (HSIP)	\$1,934,640.00	\$1,800,000.00	\$1,800,000.00	\$1,800,000.00	\$7,334,640.00
Intelligent Transportation Systems (ITS)	\$1,891,073.00	\$0.00	\$0.00	\$0.00	\$1,891,073.00
National Highway Performance Program (NHPP)	\$114,932,500.00	\$16,640,000.00	\$5,600,000.00	\$5,600,000.00	\$142,772,500.00
Safe Routes to School (SRTS)	\$963,703.00	\$0.00	\$0.00	\$0.00	\$963,703.00
Surface Transportation Program - State Program (STP)	\$19,651,480.00	\$2,400,000.00	\$2,400,000.00	\$2,400,000.00	\$26,851,480.00
Transportation Enhancement Program (ENH)	\$8,022,389.00	\$0.00	\$0.00	\$0.00	\$8,022,389.00
State Funds (including state matching funds)	\$36,997,002.00	\$5,446,444.00	\$5,096,056.00	\$5,772,729.00	\$53,312,231.00





## 3.5 Funding Tables

Table 3. FY 2014-2017 TDOT Program Revenues

Funding Program	FY 2014	FY 2015	FY 2016	FY 2017	TOTAL
Total Amount Programmed	\$209,034,758.00	\$27,313,090.00	\$20,573,669.00	\$15,572,729.00	\$272,494,246.00
Congestion Mitigation Air Quality Program (CMAQ)	\$11,661,861.00	\$0.00	\$0.00	\$0.00	\$11,661,861.00
Federal Earmark - High Priority (HPP)	\$12,980,110.00	\$1,026,646.00	\$5,677,613.00	\$0.00	\$19,684,369.00
Highway Safety Improvement Program (HSIP)	\$1,934,640.00	\$1,800,000.00	\$1,800,000.00	\$1,800,000.00	\$7,334,640.00
Intelligent Transportation Systems (ITS)	\$1,891,073.00	\$0.00	\$0.00	\$0.00	\$1,891,073.00
National Highway Performance Program (NHPP)	\$114,932,500.00	\$16,640,000.00	\$5,600,000.00	\$5,600,000.00	\$142,772,500.00
Safe Routes to School (SRTS)	\$963,703.00	\$0.00	\$0.00	\$0.00	\$963,703.00
Surface Transportation Program - State Program (STP)	\$19,651,480.00	\$2,400,000.00	\$2,400,000.00	\$2,400,000.00	\$26,851,480.00
Transportation Enhancement Program (ENH)	\$8,022,389.00	\$0.00	\$0.00	\$0.00	\$8,022,389.00
State Funds (including state matching funds)	\$36,997,002.00	\$5,446,444.00	\$5,096,056.00	\$5,772,729.00	\$53,312,231.00

Table 4. FY 2014-2017 TDOT Program Expenditures

Funding Program	FY 2014	FY 2015	FY 2016	FY 2017	TOTAL
Total Amount Programmed	\$209,090,758.00	\$27,313,090.00	\$20,573,669.00	\$15,572,729.00	\$272,550,246.00
Congestion Mitigation Air Quality Program (CMAQ)	\$11,661,861.00	\$0.00	\$0.00	\$0.00	\$11,661,861.00
Federal Earmark - High Priority (HPP)	\$12,980,110.00	\$1,026,646.00	\$5,677,613.00	\$0.00	\$19,684,369.00
Highway Safety Improvement Program (HSIP)	\$1,934,640.00	\$1,800,000.00	\$1,800,000.00	\$1,800,000.00	\$7,334,640.00
Intelligent Transportation Systems (ITS)	\$1,891,073.00	\$0.00	\$0.00	\$0.00	\$1,891,073.00
National Highway Performance Program (NHPP)	\$114,932,500.00	\$16,640,000.00	\$5,600,000.00	\$5,600,000.00	\$142,772,500.00
Safe Routes to School (SRTS)	\$963,703.00	\$0.00	\$0.00	\$0.00	\$963,703.00
Surface Transportation Program - State Program (STP)	\$19,651,480.00	\$2,400,000.00	\$2,400,000.00	\$2,400,000.00	\$26,851,480.00
Transportation Enhancement Program (ENH)	\$8,022,389.00	\$0.00	\$0.00	\$0.00	\$8,022,389.00
State Funds (including state matching funds)	\$37,053,002.00	\$5,446,444.00	\$5,096,056.00	\$5,772,729.00	\$53,368,231.00